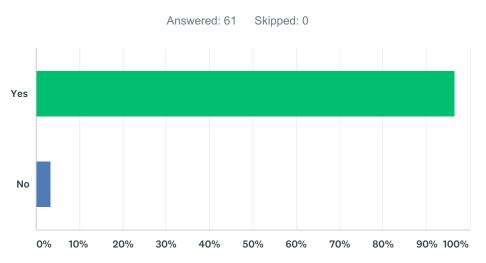
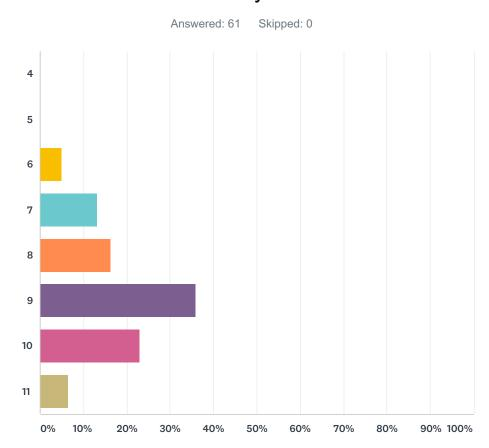
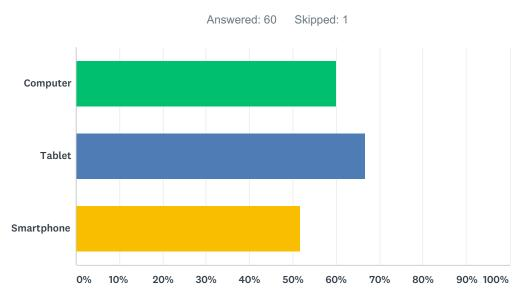
Q1 Does your child use the internet at home?



ANSWER CHOICES	RESPONSES	
Yes	96.72%	59
No	3.28%	2
TOTAL		61

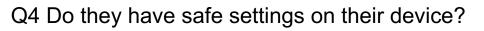


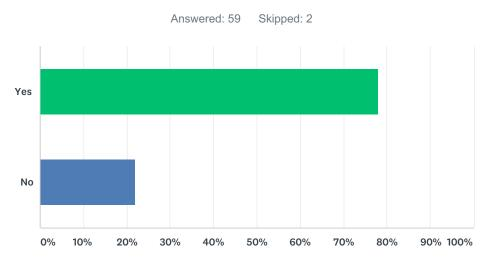
ANSWER CHOICES	RESPONSES	
4	0.00%	0
5	0.00%	0
6	4.92%	3
7	13.11%	8
8	16.39%	10
9	36.07%	22
10	22.95%	14
11	6.56%	4
TOTAL		61



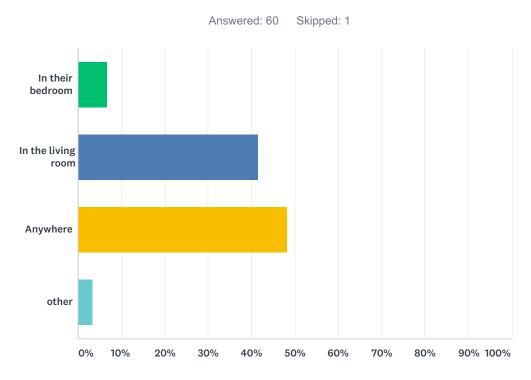
Q3 What do they use to access the internet?

ANSWER CHOICES	RESPONSES	
Computer	60.00%	36
Tablet	66.67%	40
Smartphone	51.67%	31
Total Respondents: 60		





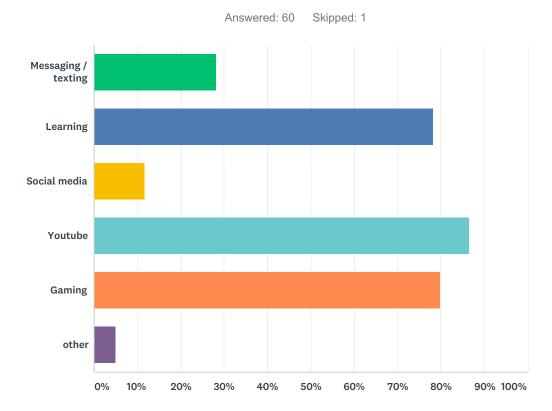
ANSWER CHOICES	RESPONSES	
Yes	77.97%	46
No	22.03%	13
TOTAL		59



Internet Safety - Families

ANSWER CHOICES	RESPONSES	
In their bedroom	6.67%	4
In the living room	41.67%	25
Anywhere	48.33%	29
other	3.33%	2
TOTAL		60

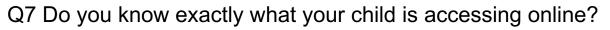
Q5 Where do they access the internet?

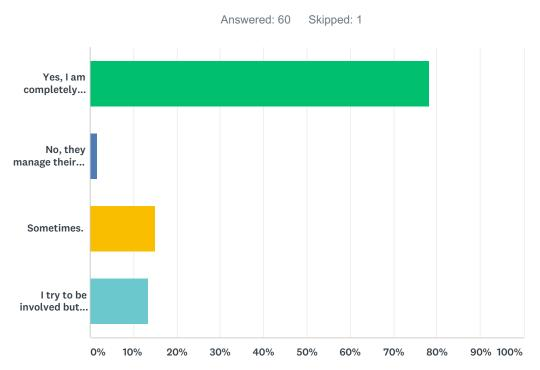


Internet Safety - Families

ANSWER CHOICES	RESPONSES	
Messaging / texting	28.33%	17
Learning	78.33%	47
Social media	11.67%	7
Youtube	86.67%	52
Gaming	80.00%	48
other	5.00%	3
Total Respondents: 60		

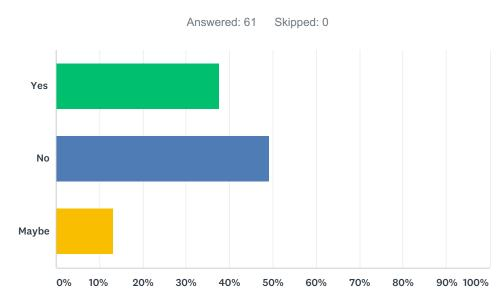
Q6 What do they use their device for?





ANSWER CHOICES	RESPONSES	RESPONSES	
Yes, I am completely aware of their activity.	78.33%	47	
No, they manage their activity online.	1.67%	1	
Sometimes.	15.00%	9	
I try to be involved but it can be difficult.	13.33%	8	
Total Respondents: 60			

Q8 Would you like any help to learn more about how to keep your child safe online?



ANSWER CHOICES	RESPONSES	
Yes	37.70%	23
No	49.18%	30
Maybe	13.11%	8
TOTAL		61